

DAILY BULLION REPORT

24 Feb 2025

- BULLDEX
- GOLD
- SILVER



Kedia Stocks & Commodities Research Pvt. Ltd.







BULLDEX SNAPSHOT

Commodity	Expiry	Open	High	Low	Close	% Change
MCXBULLDEX	24-Feb-25	20546.00	20561.00	20486.00	20514.00	-0.52
MCXBULLDEX	26-Mar-25	20502.00	20535.00	20502.00	20517.00	-1.08

BULLION SNAPSHOT

Commodity	Expiry	Open	High	Low	Close	% Change
GOLD	4-Apr-25	85715.00	86054.00	85470.00	86010.00	-0.02
GOLD	5-Jun-25	86610.00	86850.00	86364.00	86811.00	-0.07
GOLDMINI	5-Mar-25	85630.00	85850.00	85325.00	85795.00	-0.04
GOLDMINI	4-Apr-25	85888.00	85994.00	85500.00	85956.00	-0.07
SILVER	5-Mar-25	96802.00	97079.00	95905.00	96200.00	-0.94
SILVER	5-May-25	98669.00	98893.00	97696.00	97992.00	-0.93
SILVERMINI	28-Feb-25	96545.00	96909.00	95778.00	96222.00	-41.38
SILVERMINI	30-Apr-25	98501.00	98808.00	97656.00	97939.00	7.43

OPEN INTEREST SNAPSHOT

Commodity	Expiry	% Change	% Oi Change	Oi Status
MCXBULLDEX	24-Feb-25	-0.52	-3.05	Long Liquidation
MCXBULLDEX	26-Mar-25	-1.08	0.00	Long Liquidation
GOLD	4-Apr-25	-0.02	1.68	Fresh Selling
GOLD	5-Jun-25	-0.07	2.37	Fresh Selling
GOLDMINI	5-Mar-25	-0.04	-10.04	Long Liquidation
GOLDMINI	4-Apr-25	-0.07	3.36	Fresh Selling
SILVER	5-Mar-25	-0.94	-10.14	Long Liquidation
SILVER	5-May-25	-0.93	2.54	Fresh Selling
SILVERMINI	28-Feb-25	-0.72	-41.38	Long Liquidation
SILVERMINI	30-Apr-25	-0.89	7.43	Fresh Selling

INTERNATIONAL BULLION SNAPSHOT

Commodity	Open	High	Low	Close	% Change
Gold \$	2939.68	2940.47	2936.53	2936.88	-0.30
Silver \$	32.51	32.71	32.49	32.59	-0.26

RATIOS

Ratio	Price	Ratio	Price	Ratio	Price
Gold / Silver Ratio	89.41	Silver / Crudeoil Ratio	15.65	Gold / Copper Ratio	99.38
Gold / Crudeoil Ratio	13.99	Silver / Copper Ratio	111.15	Crudeoil / Copper Ratio	7.10

Disclaimer: https://tinyurl.com/KediaDisclaimer







Page No. 2







Important levels for Jewellery/Bullion Dealers



Booking Price for Sellers	Booking Price for Buyers
86320.00	85700.00
86530.00	85490.00



Booking Price for Sellers	Booking Price for Buyers		
96920.00	95480.00		
97680.00	94720.00		



Booking Price for Sellers	Booking Price for Buyers
86.75	86.39
86.97	86.17



Booking Price for Sellers	Booking Price for Buyers		
2939.90	2914.60		
2952.80	2901.70		



Booking Price for Sellers	Booking Price for Buyers		
32.86	32.04		
33.17	31.73		

Click here for download Kedia Advisory Special Research Reports



















Disclaimer: https://tinyurl.com/KediaDisclaimer











Technical Snapshot



SELL GOLD APR @ 86100 SL 86400 TGT 85700-85500. MCX

Observations

Gold trading range for the day is 85260-86430.

Gold dropped on profit booking after price rose amid lingering concerns over U.S. tariff threats.

Furthermore, expectations that Trump's protectionist policies would reignite inflation could act as a tailwind for the bullion.

China's domestic gold market improved in some areas in January with the central bank purchasing third straight month.

Physical gold demand among China and India remained negligible as buyers shied away from purchases.

OI & Volume



Spread

GOLD JUN-APR	801.00
GOLDMINI APR-MAR	161.00

Trading Levels

Commodity	Expiry	Close	R2	R1	PP	\$1	\$2
GOLD	4-Apr-25	86010.00	86430.00	86220.00	85845.00	85635.00	85260.00
GOLD	5-Jun-25	86811.00	87160.00	86985.00	86675.00	86500.00	86190.00
GOLDMINI	5-Mar-25	85795.00	86180.00	85985.00	85655.00	85460.00	85130.00
GOLDMINI	4-Apr-25	85956.00	86310.00	86130.00	85815.00	85635.00	85320.00
Gold \$		2936.88	2941.94	2939.47	2938.00	2935.53	2934.06

Disclaimer: https://tinyurl.com/KediaDisclaimer

kediaadvisory.com











Technical Snapshot



SELL SILVER MAR @ 96600 SL 97200 TGT 95800-95200. MCX

Observations

Silver trading range for the day is 95220-97570.

Silver dropped on profit booking after prices rose amid concerns about U.S. President Trump's tariff plans.

Market participants are monitoring the Fed's interest rate trajectory due to Trump's perceived inflationary policies.

Fed's Bostic sees room for two more rate cuts this year, influenced by evolving economic conditions.

Fed officials are wary of future interest rate cuts due to persistent inflation.

OI & Volume



Spread

SILVER MAY-MAR	1792.00
SILVERMINI APR-FEB	1717.00

Trading Levels

Commodity	Expiry	Close	R2	R1	PP	\$1	\$2
SILVER	5-Mar-25	96200.00	97570.00	96885.00	96395.00	95710.00	95220.00
SILVER	5-May-25	97992.00	99395.00	98695.00	98195.00	97495.00	96995.00
SILVERMINI	28-Feb-25	96222.00	97435.00	96830.00	96305.00	95700.00	95175.00
SILVERMINI	30-Apr-25	97939.00	99290.00	98615.00	98135.00	97460.00	96980.00
Silver \$		32.59	32.81	32.69	32.59	32.47	32.37

Disclaimer: https://tinyurl.com/KediaDisclaimer

kediaadvisory.com









Page No. 5

Gold dropped on profit booking after price rose amid lingering concerns over U.S. President Donald Trump's tariff threats and rising inflationary risks. Furthermore, expectations that Trump's protectionist policies would reignite inflation could act as a tailwind for the bullion. Hopes for a peace deal between Russia and Ukraine seem to have faded in the wake of intensifying Ukrainian drone attacks on Russian Oil pumping stations, which could further act as a tailwind for the precious metal.

Asia Gold – Record prices dampen demand in top hubs - Physical gold demand among top consumers China and India remained negligible as buyers shied away from purchases due to record high prices. Indian dealers this week offered a discount of up to \$35 an ounce over official domestic prices, up from last week's \$26 discount. In China, gold was sold at a discount between \$1-\$3 per ounce over spot prices. Meanwhile, gold exports from Switzerland to India and China plunged 88% and 99%, respectively on an annual basis, customs data showed. In Singapore, dealers quoted a premium of \$3-\$4 per ounce. Dealers in Hong Kong charged on par to \$2.20 per ounce premiums. In Japan, bullion was sold between a discount of \$5 and a premium of \$1.5.

Swiss January gold exports to the US reach highest for 13 years - Gold exports from Switzerland rose year on year in January as supplies to the United States soared to the highest in at least 13 years and offset lower deliveries to top consumers China and India, Swiss customs data showed. Switzerland, alongside Britain which is home to the world's largest over-the-counter gold trading hub, saw a surge in gold transfers to the U.S. in recent months as President Trump readies wide-reaching import tariffs that some market participants fear could affect gold deliveries. According to the Swiss data, gold exports from the country to the U.S. rose to 192.9 tons in January from 64.2 tons in December. This was the highest monthly amount of exports in the customs data going back to 2012. Trump has not mentioned precious metals are likely to be targeted at all, but since late November, when he pledged to impose tariffs on imported products from Canada and Mexico, 20.4 million troy ounces (636 metric tons) of gold worth \$60 billion at current prices were delivered to Comex-approved warehouses.

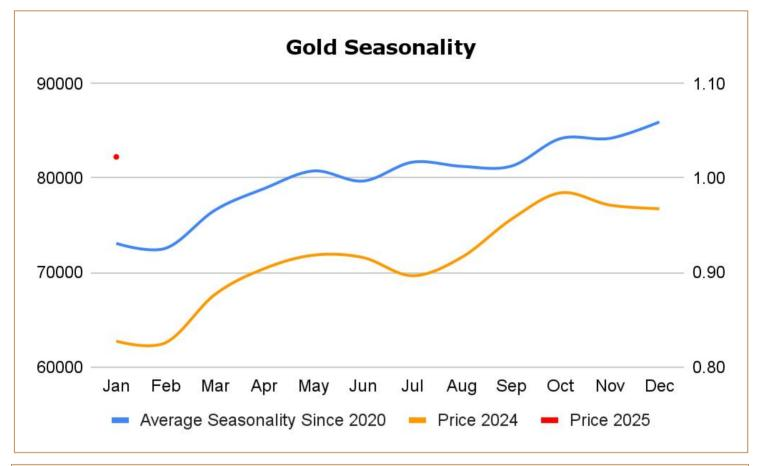
Gold demand up 1% in 2024, to remain supported by economic uncertainty, World Gold Council says - Global gold demand including over-the-counter (OTC) trading rose by 1% to a record high of 4,974.5 metric tons in 2024 as investment increased, the World Gold Council (WGC) said, adding that central banks sped up buying in the fourth quarter. Central banks, a major source of gold demand, bought more than 1,000 tons of the metal for the third year in a row in 2024. The National Bank of Poland was the largest such buyer, adding 90 tons to its reserves, the WGC, an industry body whose members are global gold miners, said in a quarterly report. In the final quarter of 2024, when Trump won the U.S. election, buying by central banks accelerated by 54% year on year to 333 tons, the WGC calculated, based on reported purchases and an estimate of unreported buying. Last year's investment demand for gold rose 25% to a four-year high of 1,180 tons, mainly because outflows from physically-backed gold exchange-traded funds (ETFs) dried up for the first time in four years.

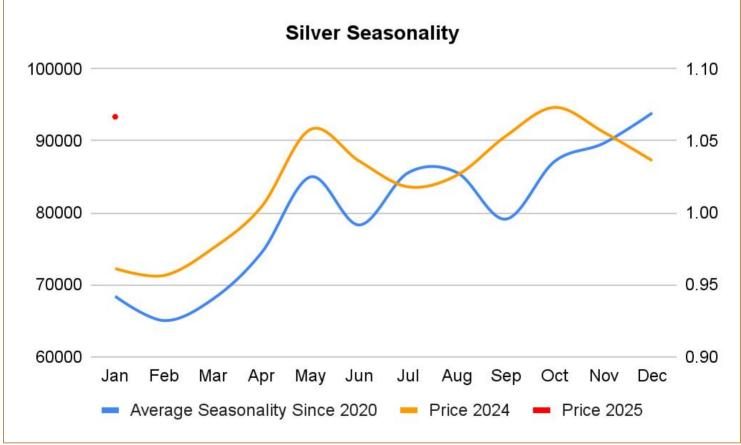
China's 2024 gold consumption slumps 9.58% y/y as high prices cut demand - China's gold consumption in 2024 slumped 9.58% on the year to 985.31 metric tons, data from the China Gold Association showed, as high gold prices curtailed jewellery demand. Gold jewellery buying, which accounts for half of the total, plunged 24.7% to 532.02 tons, according to the data. Meanwhile, purchases of gold bars and coins, which typically reflect safe-haven demand, jumped 24.5% over the year to 373.13 tons, the association said. In 2024, China's gold output from domestically produced raw materials climbed by 0.56% to 377.24 tons, association data showed. Output of gold from imported raw materials increased 8.83% for the year to 156.86 tons, bringing China's total gold output last year to 534.11 tons, an annual increase of 2.85%.





Page No. 6





Disclaimer: https://tinyurl.com/KediaDisclaimer







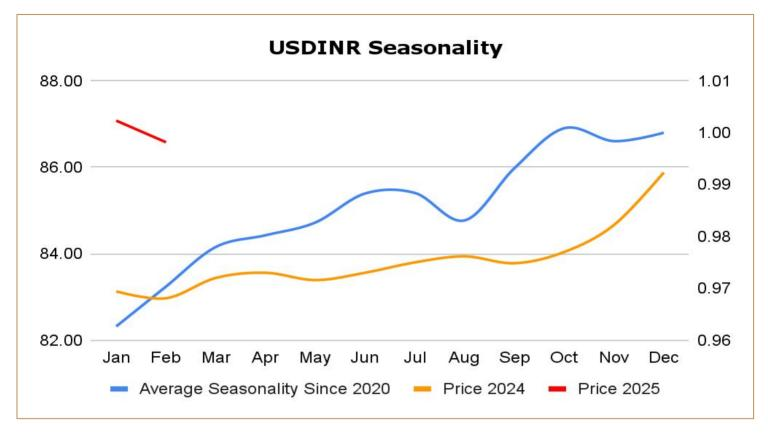




USDINR Seasonality & Economical Data

24 Feb 2025





Weekly Economic Data

Date	Curr.	Data
Feb 24	EUR	German ifo Business Climate
Feb 24	EUR	Final Core CPI y/y
Feb 24	EUR	Final CPI y/y
Feb 24	EUR	Belgian NBB Business Climate
Feb 25	EUR	German Final GDP q/q
Feb 25	USD	S&P/CS Composite-20 HPI y/y
Feb 25	USD	HPI m/m
Feb 25	USD	CB Consumer Confidence
Feb 25	USD	Richmond Manufacturing Index
Feb 26	EUR	German GfK Consumer Climate
Feb 26	USD	New Home Sales
Feb 26	USD	Crude Oil Inventories
Feb 27	EUR	Spanish Flash CPI y/y

Date	Curr.	Data
Feb 27	USD	Prelim GDP q/q
Feb 27	USD	Unemployment Claims
Feb 27	USD	Core Durable Goods Orders m/m
Feb 27	USD	Durable Goods Orders m/m
Feb 27	USD	Prelim GDP Price Index q/q
Feb 27	USD	Pending Home Sales m/m
Feb 27	USD	Natural Gas Storage
Feb 28	EUR	French Prelim GDP q/q
Feb 28	EUR	German Unemployment Change
Feb 28	USD	Core PCE Price Index m/m
Feb 28	USD	Goods Trade Balance
Feb 28	USD	Personal Income m/m
Feb 28	USD	Personal Spending m/m

Disclaimer: https://tinyurl.com/KediaDisclaimer

kediaadvisory.com









This Report is prepared and distributed by Kedia Stocks & Commodities Research Pvt Ltd. Our SEBI REGISTRATION NUMBER - INH000006156. for information purposes only. The recommendations, if any, made herein are expressions of views and/or opinions and should not be deemed or construed to be neither advice for the purpose of purchase or sale through KSCRPL nor any solicitation or offering of any investment /trading opportunity. These information/opinions/ views are not meant to serve as a professional investment guide for the readers. No action is solicited based upon the information provided herein. Recipients of this Report should rely on information/data arising out of their own investigations. Readers are advised to seek independent professional advice and arrive at an informed trading/investment decision before executing any trades or making any investments. This Report has been prepared on the basis of publicly available information, internally developed data and other sources believed by KSCRPL to be reliable. KSCRPL or its directors, employees, affiliates or representatives do not assume any responsibility for or warrant the accuracy, completeness, adequacy and reliability of such information/opinions/ views. While due care has been taken to ensure that the disclosures and opinions given are fair and reasonable, none of the directors, employees, affiliates or representatives of KSCRPL shall be liable for any direct, indirect, special, incidental, consequential, punitive or exemplary damages, including lost profits arising in any way whatsoever from the information/opinions/views contained in this Report. The possession, circulation and/or distribution of this Report may be restricted or regulated in certain jurisdictions by appropriate laws. No action has been or will be taken by KSCRPL in any jurisdiction (other than India), where any action for such purpose (s) is required. Accordingly, this Report shall not be possessed, circulated and/ or distributed in any such country or jurisdiction unless such action is in compliance with all applicable laws and regulations of such country or jurisdiction. KSCRPL requires such a recipient to inform himself about and to observe any restrictions at his own expense, without any liability to KSCRPL. Any dispute arising out of this Report shall be subject to the exclusive jurisdiction of the Courts in India.



KEDIA STOCKS & COMMODITIES RESEARCH PVT LTD

Mumbai, India

SEBI REGISTRATION NUMBER - INHO00006156

For more details, please contact: +91 93234 06035 / 96195 51022

Email: info@kediaadvisory.com

Regd.Off.: 1, 2, 3 & 4, 1st Floor, Tulip Bldg, Flower Valley Complex, Khadakpada Circle, Kalyan-(W), Mumbai-421301